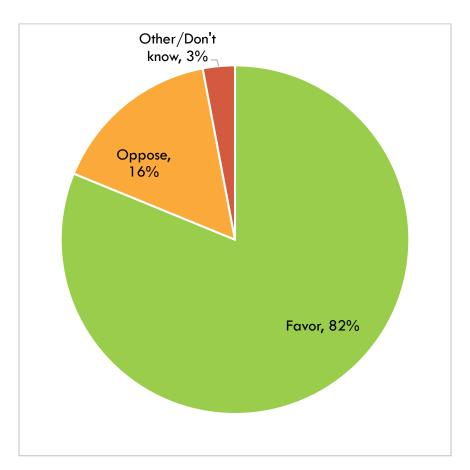
Tables and Charts¹

MEDICAL MARIJUANA

As you may know, Illinois law allows doctors to prescribe small amounts of marijuana to treat certain health issues. Do you favor or oppose legalized medical marijuana in Illinois?

Response	Percent (n=1000)
Favor	82%
Oppose	16%
Other/Don't know	3%



¹ Some values may not add up to 100% because of rounding.

Tables and Charts²

MEDICAL MARIJUANA

As you may know, Illinois law allows doctors to prescribe small amounts of marijuana to treat certain health issues. Do you favor or oppose legalized medical marijuana in Illinois?

Medical Marijuana by AREA

	Chicago City	Chicago Suburbs	Downstate
Favor	89%	81%	78%
Oppose	9%	16%	20%
Other/Don't know	3%	3%	3%

Medical Marijuana by AGE

	<35 years	35-50 years	51-65 years	66+ years
Favor	90%	81%	83%	79%
Oppose	8%	17%	14%	18%
Other/Don't know	2%	2%	3%	3%

Medical Marijuana by POLITICAL PARTY

	Democrats	Independents	Republicans
Favor	88%	84%	75%
Oppose	10%	15%	22%
Other/Don't know	2%	2%	3%

Medical Marijuana by YEAR

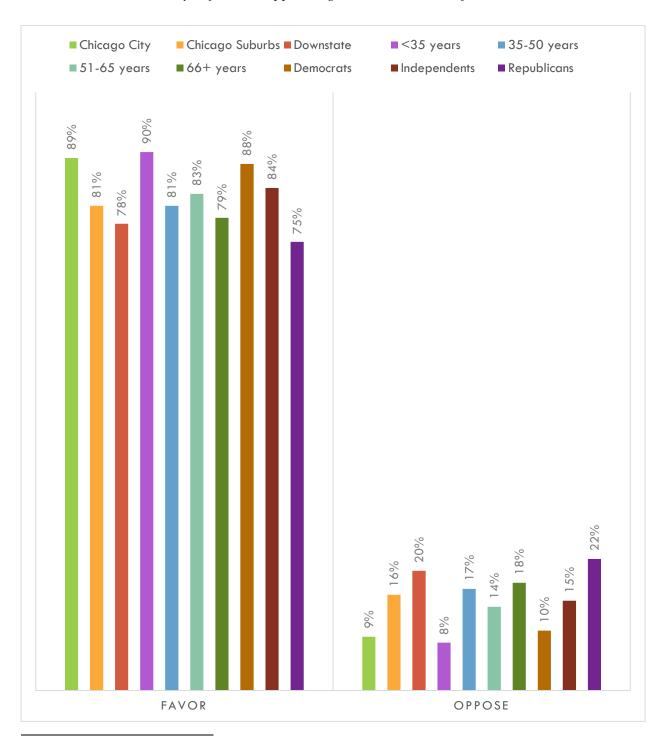
	2013	2016
Favor	63%	82%
Oppose	32%	16%
Other/Don't know	5%	3%

² Some values may not add up to 100% because of rounding.

Tables and Charts³

MEDICAL MARIJUANA

As you may know, Illinois law allows doctors to prescribe small amounts of marijuana to treat certain health issues. Do you favor or oppose legalized medical marijuana in Illinois?



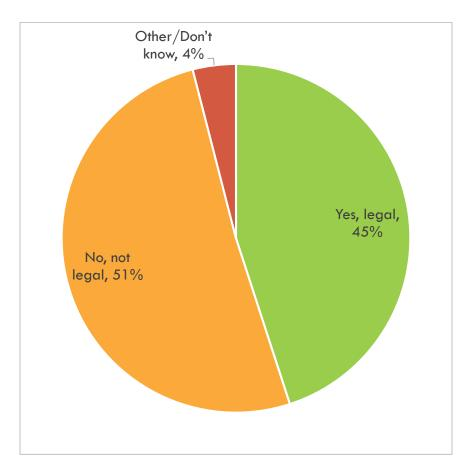
³ Some values may not add up to 100% because of rounding.

Tables and Charts⁴

RECREATIONAL MARIJUANA

Do you think the recreational use of marijuana should be made legal, or not?

Response	Percent (n=1000)
Yes, legal	45%
No, not legal	51%
Other/Don't know	4%



 $^{^{\}rm 4}$ Some values may not add up to 100% because of rounding.

Tables and Charts⁵

RECREATIONAL MARIJUANA

Do you think the recreational use of marijuana should be made legal, or not?

Recreational Marijuana by AREA

	Chicago City	Chicago Suburbs	Downstate
Yes, legal	60%	44%	37%
No, not legal	36%	51%	62%
Other/Don't know	5%	5%	2%

Recreational Marijuana by AGE

	<35 years	35-50 years	51-65 years	66+ years
Yes, legal	72%	52%	49%	29%
No, not legal	24%	44%	49%	68%
Other/Don't know	5%	3%	2%	4%

Recreational Marijuana by POLITICAL PARTY

	Democrats	Independents	Republicans
Yes, legal	53%	48%	31%
No, not legal	44%	47%	67%
Other/Don't know	4%	4%	2%

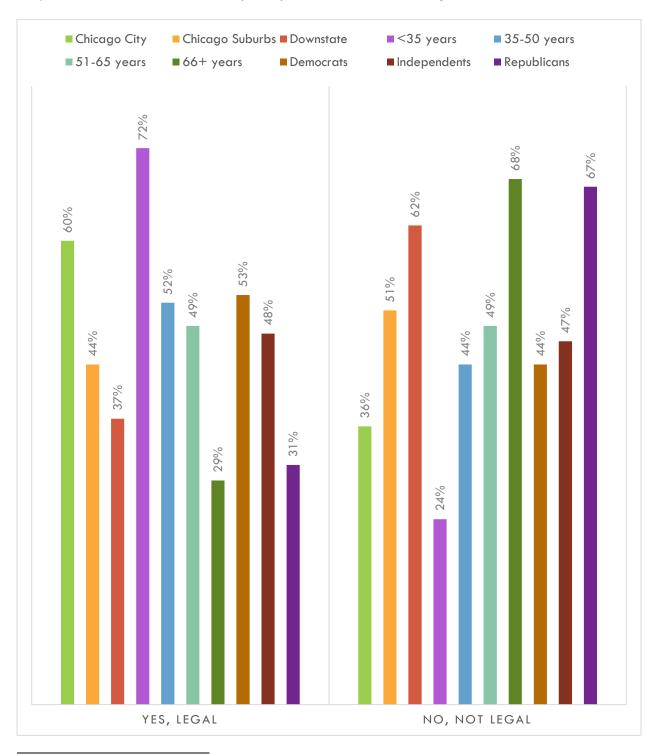
_

⁵ Some values may not add up to 100% because of rounding.

Tables and Charts⁶

RECREATIONAL MARIJUANA

Do you think the recreational use of marijuana should be made legal, or not?



⁶ Some values may not add up to 100% because of rounding.

Tables and Charts⁷

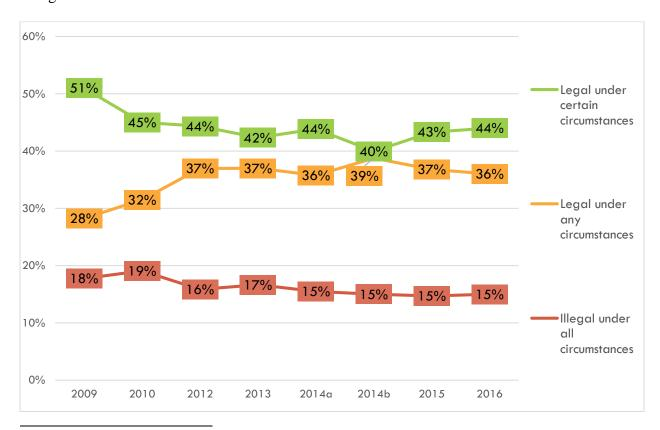
ABORTION

Do you think abortions should be legal under all circumstances, legal only under certain circumstances, or illegal in all circumstances?

Response	Percent (n=1000)
Legal in all circumstances	36%
Legal in certain circumstances	44%
Illegal in all circumstances	15%
Don't know/refused (not read)	5%

ABORTION by YEAR

	200	201	201	201	2014	2014	201	201
	9	0	2	3	a	b	5	6
Legal under certain circumstances	51%	45%	44%	42%	44%	40%	43%	44%
Legal under any circumstances	28%	32%	37%	37%	36%	39%	37%	36%
Illegal under all circumstances	18%	19%	16%	17%	15%	15%	15%	15%



⁷ Some values may not add up to 100% because of rounding.

Tables and Charts⁸

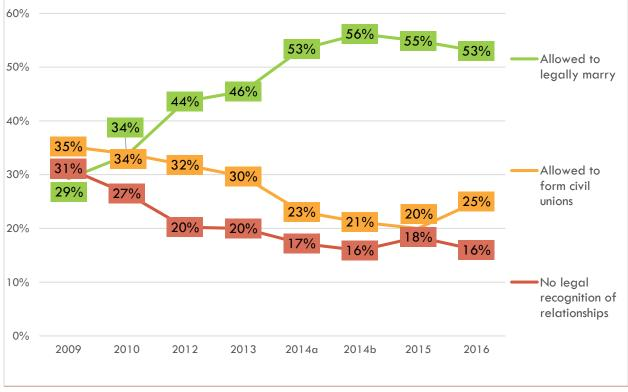
MARRIAGE EQUALITY

Which of the following three statements comes closest to your position on the legal rights of gay and lesbian couples in Illinois?

Response	Percent (n=1000)
Gay and lesbian couples should be allowed to legally marry	53%
Gay and lesbian couples should be allowed to form civil unions, but not to legally marry	25%
There should be no legal recognition of relationship between gay and lesbian couples	16%
Don't know/refused (not read)	6%

MARRIAGE EQUALITY by YEAR

	2009	2010	2012	2013	2014a	2014b	2015	2016
Allowed to legally marry	29%	34%	44%	46%	53%	56%	55%	53%
Allowed to form civil unions	35%	34%	32%	30%	23%	21%	20%	25%
No legal recognition of relationships	31%	27%	20%	20%	17%	16%	18%	16%



⁸ Some values may not add up to 100% because of rounding.